

Lovelace Rehabilitation Hospital is dedicated helping each patient overcome the effects of illness and injury through our comprehensive inpatient and outpatient programs. Our highly specialized physicians and staff who make up your rehabilitation team are dedicated to helping you achieve your rehabilitation goals and enhance your quality of life. We provide a full continuum of inpatient and outpatient rehabilitation care, including physical therapy, occupational therapy, speechlanguage pathology, rehabilitation nursing and case management services.

We offer a wide range of specialized services for patients of all ages, from toddlers to older adults, offering services to patients regardless of race, culture and ethnicity.

NUMBER OF EMPLOYEES:	226
LICENSED BEDS:	62 acute inpatient rehabilitation beds
INPATIENT ADMISSIONS IN 2013:	1,146
OUTPATIENT VISITS IN 2013:	17,643
AVERAGE INPATIENT LENGTH OF STAY:	13.7 days

In 2013, Lovelace Rehabilitation Hospital was the only hospital in New Mexico accredited by the Commission on Accreditation of Rehabilitation Facilities (CARF) for three years in six programs:

- 1. Comprehensive Integrated Inpatient Rehabilitation Program (CIIRP)
- 2. Inpatient Brain Injury Program (BI)
- 3. Inpatient and Outpatient Spinal Cord System of Care (SCS)
- 4. Inpatient Stroke Specialty Program
- 5. Outpatient Medical Rehabilitation Program (Adults)
- 6. Outpatient Medical Rehabilitation Program (Children and Adolescents)

Lovelace Rehabilitation Hospital offers specialized inpatient rehabilitation programs. To be admitted as an inpatient, a patient must:

- Be at least 12 years old and able to breathe without the use of a ventilator
- Be able to participate in at least three nonconsecutive hours of therapy daily
- Require daily physician medical management and 24-hour physician availability
- Require 24-hour nursing care



Lovelace

Rehabilitation Hospital

2013 Report Card



Program Specific Information (Inpatient)

The inpatient program at Lovelace Rehabilitation Hospital is designed for patients with a variety of rehabilitation needs. We offer general inpatient medical rehabilitation and three specialized programs: brain injury, stroke and spinal cord.

Case managers are assigned to each unit. Their duties include the development of a successful and safe discharge for each inpatient. They arrange for any care that will be needed after discharge and arrange for all durable medical equipment (DME). Your assigned case manager will meet with you within the first week of your admission. They will work with you throughout your stay to ensure your needs will be met while in Lovelace Rehabilitation Hospital and after discharge.

Every seven days we have team conferences to evaluate how each patient is progressing. Physicians, case managers, physical therapists, speech therapists and occupational therapists attend the team conferences. We also schedule family conferences as requested by the patient and his or her family to ensure that families are fully informed about the patient's progress and discharge.

Patients have the opportunity to tell us how we are doing. In 2013, 90 percent of our patients found the discharge information helpful and 70 percent of our patients were willing to recommend Lovelace Rehabilitation Hospital to their friends and families.

Here is what some of our inpatients are saying:

- "Your staff is exceptional. Your physical and occupational therapists were outstanding not only in their job but as people."
- "Your Staff & Structure are outstanding. I would rate you one of the Best in AMERICA."

My experience was amazing! The nurses and all PT's and OT's that I worked with were incredible! Thank You!





Comprehensive Integrated Inpatient Rehabilitation Program (CIIRP)

The general medical rehabilitation inpatient program is also known as the Comprehensive Integrated Inpatient Medical Rehabilitation Program for adults (CIIRP). The types of medical and post-surgical conditions treated in the general medical rehabilitation program include individuals with various diagnoses such as leg fractures, total joint replacement, or multiple traumatic injuries.

During 2013, the total number of patients discharged from the CIIRP program was 822. Of the 822 patients, 43 percent were men and 57% were women. The average age of patients participating in CIIRP was 68 years old.

The average number of days patients stayed in the hospital was 14 days, and 57 percent achieved their goals. Most of the patients went home. Some patients went back to the acute care hospital and some went to long-term care facilities. The percentage of patients discharged to the community between the years of 2010 and 2013 is shown in Figure 1.

Percentage of CIIRP patients discharged

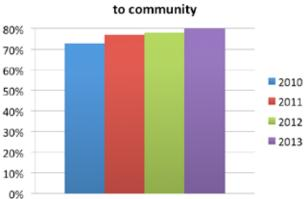


Figure 1. The percentage of patients discharged to the community in 2010-2013.

The patients who participated in CIIRP had many different diagnoses and rehabilitation needs. The most common CIIRP diagnoses are listed in Table 1.

Diagnosis	# Patients
Leg fracture	117
Hip/knee joint replacement	166
Multiple medical trauma	27
Pain	60
Amputations	28
Cardiac (heart)	70
Neurological	59
Multiple medical trauma with brain or spinal cord injury	13
Pulmonary (lung)	7
Rheumatoid arthritis	4
Guillain-Barre	6
Burns	2

Table 1. The most common diagnosis of patients participating in CIIRP.

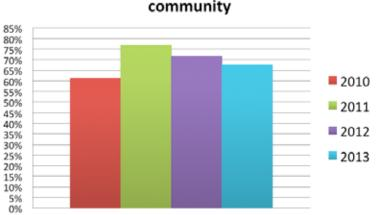




Brain Injury Program (BI)

A brain injury can cause impairments that may be temporary or permanent. Entering a rehabilitation hospital gives patients the chance to reach their full potential for recovery. Recovery is different for each patient depending on the extent of their injury. Patients who enter the Brain Injury program at Lovelace Rehabilitation Hospital will receive at least 15 hours of therapy a week. These hours are broken up into three hour increments, five days a week. They can receive physical, occupational and speech therapy. Patients will be seen by a physician specializing in physical medicine and rehabilitation.

Lovelace Rehabilitation Hospital had 36 patients with traumatic brain injuries and 44 patients with non-traumatic brain injuries. Of the total 80 patients in the BI program, 48 were men and 32 were women. In 2013, 68 percent of our patients returned home after completing the BI program. Information on the location where patients were discharged is shown in Figure 2.



Percentage of BI patients discharged to community

Figure 2. The percentage of patients discharged to the community in 2010 through 2013.

What makes the Lovelace Rehabilitation Hospital Brain Injury program special?

Patients who enter our BI program will be placed on a quiet unit designed to maximize the patient's potential to participate in rehabilitative therapies. The program utilizes a comprehensive multidisciplinary team approach, which is dynamic, patient-centered and geared to facilitating progress toward the highest possible level of independent functioning.

- Treatment plans are tailored to specific complex conditions
- Provision of cognitive retraining, including memory loss and other cognitive aides
- Provision of assistive technology for mobility including ambulation and customized wheelchair fitting •
- Use of the latest technology to ensure a safe environment
- A secure unit





Spinal Cord System of Care (SCS)

A spinal cord injury can cause impairments that may be temporary or permanent. Entering a rehabilitation hospital gives patients the chance to reach their full potential for recovery. Recovery is different for each patient, depending on the extent of their injury.

Inpatients

Patients who enter the inpatient Spinal Cord System of Care program at Lovelace Rehabilitation Hospital will receive 15 hours of therapy a week. These hours are broken up into three-hour increments, five days a week. They can receive physical, occupational and speech therapy. Patients will be seen by a physician specializing in physical medicine and rehabilitation. Lovelace Rehabilitation Hospital had 48 patients with spinal cord injuries. The majority of our patients were between the ages 30 and 64 (see Table 2). Of the 48 inpatients treated in the spinal cord program, 28 were men and 20 were women.

Age Range	Percentage
0-17	0%
18-29	6%
30-44	20%
45-64	42%
65-79	23%
80 and above	9%

Table 2. Ages of inpatients treated for spinal cord injuries at Lovelace Rehabilitation Hospital in 2013.

The average number of days patients stayed in the hospital was 21 days. 72 percent of patients were discharged to the community, while others went back to the acute care hospital and some went to long-term care facilities. The percentage of patients discharged to the community from 2010 through 2013 is shown in Figure 3.

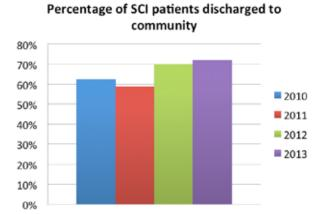


Figure 3. The percentage of patients discharged to the community from 2010 through 2013.

What makes the Lovelace Rehabilitation Hospital Inpatient and Outpatient Spinal Cord program special?

- Peer mentors
- Educational clinics
- Support groups
- Access to aquatic therapy





Stroke Specialty Program (SSP)

A stroke can cause impairments that may be temporary or permanent. Entering a rehabilitation hospital gives patients the chance to reach their full potential for recovery. Recovery is different for each patient, depending on the extent of their injury.

Patients who enter the inpatient Stroke Specialty Program at Lovelace Rehabilitation Hospital will receive at least 15 hours of therapy a week. These hours are broken up into three-hour increments, five days a week. They can receive physical, occupational and speech language therapy. Patients will be seen by a physician specializing in physical medicine and rehabilitation.

In 2013, 199 patients participated in Lovelace Rehabilitation Hospital SSP. Slightly more women (59 percent) than men (41 percent) participated in SSP. The average age of patients in the program was 72 years old and 72 percent of our patients with strokes returned home after completing the SSP. Figure 4 shows the percentage of patients discharged to the community.

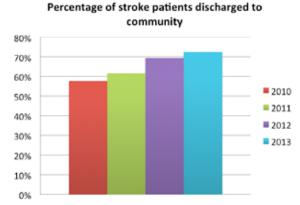


Figure 4. Percentage of patients discharged to the community 2010 through 2013.

What is special about the stroke program at Lovelace Rehabilitation Hospital?

We use a multidisciplinary team to provide services that help you regain and maintain as much independence as possible.

- When a stroke affects your ability to swallow, our speech language pathologists will use video swallow studies to assess swallowing issues that will help determine the consistency of food that is safe for you to eat.
- Occupational therapists will focus on improving functional skills in the areas of dressing, bathing, and light meal preparation.
- Physical therapists will focus on increasing standing and sitting balance and physical strength.
- Nursing staff and physicians will evaluate and manage medical risks and medical conditions.

Lovelace Rehabilitation Hospital Partners with community resources				
Lovelace Rehabilitation Hospital partners with	Lovelace Rehabilitation Hospital	Lovelace Rehabilitation Hospital also teams up		
Lovelace Medical Center to provide services to	also teams up with the	with a Veteran Affairs representative to focus		
stroke survivors. Lovelace Medical Center is DNV-	Albuquerque Stroke Club to focus	on the research completed in Albuquerque and		
GL accredited as a Primary Stroke Center.	on educating our patients about	education on strokes.		
	community reintegration, stroke			
Lovelace Rehabilitation Hospital is accredited by	prevention and community	We have therapists and nurses with multiple		
the Commission on Accreditation of Rehabilitation	resources.	years of experience. Some have worked with		
as a Stroke Program.		stroke survivors since LRH opened over 25		
		years ago.		





Outpatient Medical Rehabilitation Program (Adults)

During 2013, outpatients received therapy services at five sites: the LRH clinic located on the upper level of the hospital, the Wyoming clinic, the Rio Rancho clinic in Enchanted Hills, the Santa Fe clinic, and the Jemez clinic (see Table 7).

	Demographic	LRH Clinic	Wyoming Clinic	Rio Rancho Clinic	Santa Fe & Jemez Clinic
Total # of patients		16,105	3245	1789	3009
Gender	Male	39%	36%	40%	35%
Gender	Female	61%	64%	60%	65%
	Under 45	28%	9%	23%	8%
Ago	45 - 64	38%	35%	37%	24%
Age 65 - 74	20%	31%	25%	40%	
	75+	14%	25%	15%	28%

Table 7. The number of patients, the gender and the age of patients seen by location for 2012.

Overall, patients needed nine outpatient visits to achieve their goals. Patients in the Lovelace Rehabilitation Hospital and Wyoming clinics made greater improvements than expected. Outpatient satisfaction with the Lovelace Rehabilitation Hospital therapy programs was high (see Table 8).

Indicator	LRH Clinic	Wyoming Clinic	Rio Rancho Clinic	Santa Fe & Jemez Clinic
Average # of visits	9	9	12	10
Actual functional change over predicted functional change	12/13	16/11	13/12	10/12
Willingness to recommend	96%	100%	99%	100%
Satisfaction with results of treatment	97%	99%	99%	96%

Table 8. Patient outcomes and satisfaction with outpatient therapy by location for 2013.

What our patients are saying

- "I am now able to do everything I have done before the therapy, WOW I am happy!."
- "They were great. Very focused on their work. Very friendly and supportive. Great motivators."

Excellent care by staff. Clear explanations and through answers to my questions.

2013 Report Card



Outpatient Services

Lovelace Rehabilitation Hospital outpatient services continue to expand. Currently, outpatient therapy services are offered at the following locations:

Lovelace Rehabilitation Hospital* 505 Elm St NE Albuquerque, NM 87102

Lovelace Outpatient Rehabilitation – Santa Fe* 1692B Hospital Drive, Suite 202 Santa Fe, NM 87505

Lovelace Outpatient Rehabilitation – Wyoming* 7910 Wyoming Blvd NE, Suite C Albuquerque, NM 87109

Lovelace Outpatient Rehabilitation – Westside** 10511 Golf Course Rd. NW, Suite 104 Albuquerque, NM 87114 (On the same campus as Lovelace Westside Hospital) **Lovelace Outpatient Rehabilitation – Rio Rancho*** 7555 Enchanted Hills, Suite 103 Rio Rancho, NM 87144

Lovelace Women's Hospital Outpatient Rehabilitation ** 4600 Montgomery Blvd NE Albuquerque, NM 87109 (Across from Lovelace Women's Hospital)

Lovelace Outpatient Rehabilitation – Jemez 129 Canal Street Jemez Pueblo, NM 87724

*Accredited by the Commission on Accreditation of Rehabilitation Facilities (CARF). ** Accredited by DNV-GL.

Outpatient appointments can be made through outpatient central scheduling.

- Phone: 505.727.4725
- Fax: 505.727.9271
- Pain Clinic: 505.727.7177

CARF accreditation demonstrates Lovelace Rehabilitation Hospital's quality, accountability and commitment to the satisfaction of the persons served.

For more information on CARF, visit www.carf.org.



2013 Report Card



Additional Program Information

Additional inpatient programs include:	Additional outpatient services include:
Amputation	Activity of daily living training
• Hip fracture	• Lymphedema program
Major multiple trauma	Aquatics program
Neurological disorders	Neurological disorders
Orthopedic program	Balance & vestibular rehabilitation
Swallowing program	Orthotic & prosthetic training
	• Brain injury program
	• Outpatient massage therapy
	Breast cancer rehabilitation
	Pelvic floor rehabilitation
	Certified pre-employment ability testing
	• Runner's clinic
	Certified wheelchair evaluations
	• Sports injuries
	Concussion therapy & testing program
	Sportsmetrics injury prevention
	Continence program
	• Stroke program
	• Fall prevention
	Swallowing program
	• Foot & ankle rehabilitation
	• Voice program
	Functional capacity evaluation
	Work injury program
	Hand & upper extremity rehabilitation
	Worksite evaluations
	Interventional pain clinic